#### **Nursery Summer home learning in preparation for Reception**

Below are some activities that you can use to further support your child's learning at home. The websites included in the plan below are giving parents free access to activities. You may need to sign up and create an account.

https://www.oxfordowl.co.uk/

https://www.twinkl.co.uk/

https://www.phonicsplay.co.uk/



#### It is important to continue learning through the Summer, so children are ready for Reception in September

Phonics	Literacy	Maths	Topic/ Creative
Phase 1 phonics Sing nursery rhymes daily and hear the rhyming words etc.  Match sounds in the online activity https://www.phonicsbloom.com/uk/game/match-sounds?phase=1  Phase 2 Can you learn the jolly phonics song for all the letters taught so far?  https://vimeo.com/35335039  Can you find the letters on the phonics mat? What sounds do these letters make? (See below)	<ul> <li>Practise letter formation on the alphabet sheet. (See below)</li> <li>Practise writing your name independently.</li> <li>Missing initial sounds activities. (See below)</li> <li>Stories:         <ul> <li>Big Bad Bug</li> <li>https://www.oxfordowl.co.uk/api/digital_books/1215.html</li> </ul> </li> <li>Story Questions:         <ul> <li>Look at the story cover. What do you think the story will be about?</li> <li>Who are the characters of the story? Who is the main character?</li> <li>Where did Chip find his bug?</li> <li>What was special about the bug that Dad found?</li> </ul> </li> <li>Mix Mix Mix https://www.oxfordowl.co.uk/api/digital_books/1331.html</li> </ul>	<ul> <li>Maths</li> <li>Can you count up to 5 or 10?</li> <li>Can you find numbers on a 0-10 number line? Please write numbers 0-10 for your child.</li> <li>Can you cut and stick numbers up to10 in order?</li> <li>Can you add numbers?</li> <li>Can you name and colour 2D shapes?</li> <li>Can you trace, write or draw different numbers or shapes?</li> <li>Count up to 5 then 10.</li> <li>Use your fingers to sing One, Two, Three, Four, Five Once I Caught a Fish Alive</li> <li>https://www.youtube.com/watch?v=9ir_I7qTiZ4</li> <li>Count out and show different numbers of fingers, pencils, crayons, pens etc.</li> </ul>	1. Learn about seasons  https://www.youtube.com/watch?v=2UXnll BtTsY  • Which is your favourite season? • Can you tell your mum or dad what clothes you wear in summer? • Can you tell your mum or dad what clothes you wear in winter? • Colour your favourite season from the colouring pictures attached to this document.  2. Choose one more science experiment to do with your child at home.  • Teach children about how to handle ingredients safely. • Never allow your child to put any of the ingredients in their mouths.  https://www.actionforchildren.org.uk/support-for-parents/things-to-do-with-your-
Phase 2 Phonic Games: Bingo:	Story Questions:  1. Look at the story cover. What do you think the story will be about?	On the worksheet below, stick space numbers up to ten in the right order.	child/fun-with- science/?gclid=EAlalQobChMlra71w9ep6 glVRevtCh1iSge7EAAYASAAEgKA5vD_B wE
https://www.ictgames.com/ mobilePage/bingo/index.htm [	<ul><li>2. Who are the characters of the story? Who is the main character?</li><li>3. Why do you think Bob rubs his tum?</li><li>4. What are some of the things Bob puts into his pan?</li></ul>	Use + to find the total numbers of vegetables below.	3.Learn about mini-beasts

#### Picnic on Pluto - Phase 2:

https://www.phonicsplay.co. uk/resources/phase/2/picnicon-pluto

#### **Buried Treasure -Phase 2**

https://www.phonicsplay.co. uk/resources/phase/2/buried -treasure

#### Pick A Picture - Phase 2

https://www.phonicsplay.co. uk/resources/phase/2/pick-apicture

#### **Initial Sound Game**

http://www.letters-andsounds.com/phase-2-initialsound-game-1.html

Practise hearing different sounds in words. E.g. d-o-g, b-a-g etc.

#### Cats

https://www.oxfordowl.co.uk/api/digital\_books/1227.html

Story Questions

- 1. Look at the story cover. What do you think the story will be about?
- 2. Who are the characters of the story? Who is the main character?
- 3. Can you think of a word that rhymes with 'pat'?
- 4. Which cat was your favourite? Why?

#### **Get It Ant**

https://www.oxfordowl.co.uk/api/interactives/ 13011.html

Story Questions

- 1. Look at the story cover. What do you think the story will be about?
- 2. Who are the characters of the story? Who is the main character?
- 3. Why did Max think Ant was hiding in the sock?
- 4. Did Nok know where Ant was hiding?

#### Some additional online resources:

http://www.magickeys.com/books/gingerbread/index.html

http://www.magickeys.com/books/invisallig/index.html

http://www.magickeys.com/books/fruit/index.

https://www.booktrust.org.uk/books-andreading/have-some-fun/storybooks-andgames/ Use the key to name and colour the 2d shapes in pizza below.

Adults-write numbers to 10 and draw different 2d shapes. Encourage your child to trace over these and to write their own numbers and draw their own shapes.

## https://www.youtube.com/watch?v=516 G7 eJegw

- Mini beast colouring: colour the mini-beast picture attached to this document
- What mini-beasts can you spot around your house, garden or park? Tick the ones you spotted. See the mini-beast spotter sheet.

#### 4.Farm animals

Guess the farm animal

https://www.youtube.com/watch?v=gkAsTg 7Qvyw

Farm animal baby names.

https://www.youtube.com/watch?v=1RVq1-8\_u30

Farm animal colouring:

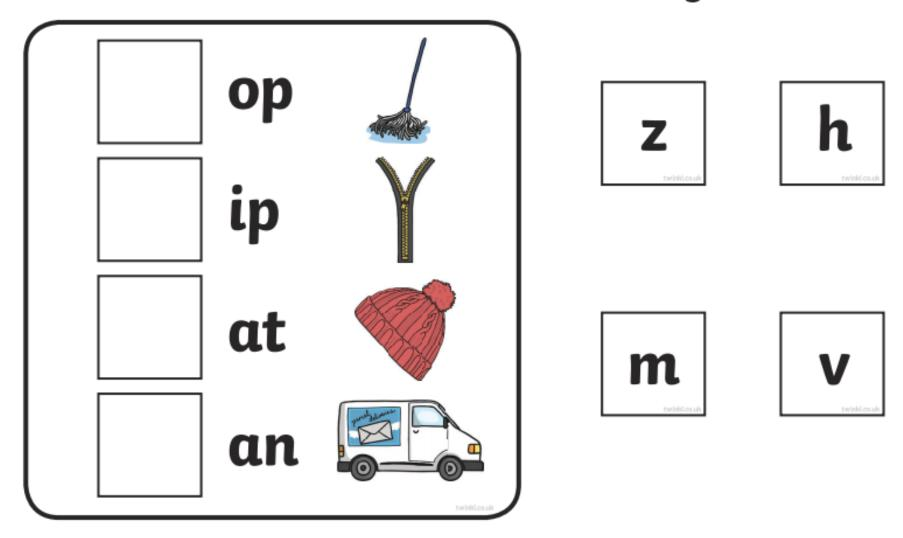
Colour one of the farm animals of your choice. Look at the number and make sure you are using the right colour.

# **The Jolly Phonics Alphabet** A to Z Mm K k QU qu Ww

## Letter Formation Practice Sheet

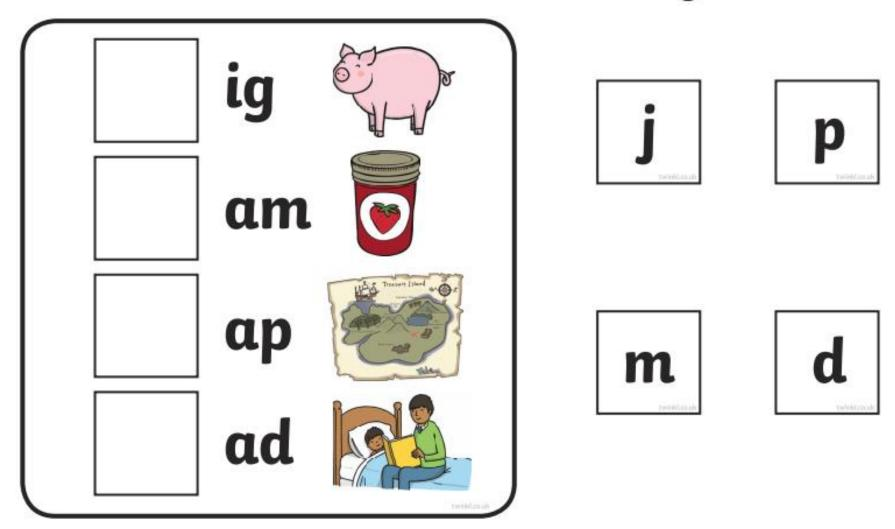
a b c d e f q h i j k l m n o p q r stuvwx y z

## **CVC Initial Letter Matching**



Which initial sounds are missing from these words? Cut out the correct letter and match it to the word.

## **CVC Initial Letter Matching**




## Summer picture







## Spring picture





## Winter picture





### Mini-beasts colouring picture
















How many of each minibeast can you find? Write the number next to each minibeast.




## Colour by number


Match the colours to the numbers.



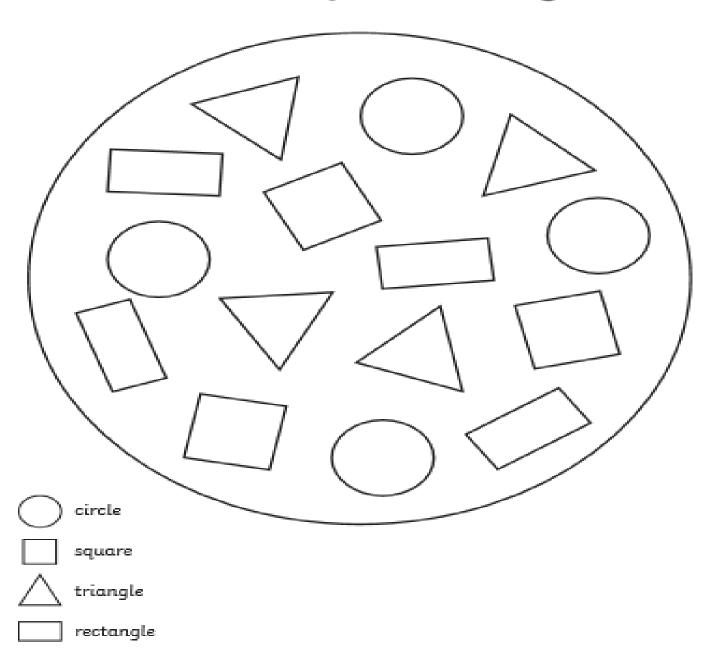
Match the colours to the numbers.



Match the colours to the numbers.




## Pizza Shape Colouring



## Carrot Club

Add the number of things and write your answers in the box.



## Cut and Stick Number Ordering

Cut out the images and stick them down in the correct order on the boxes at the bottom.

